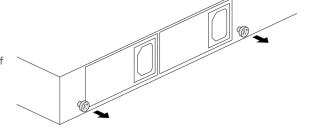


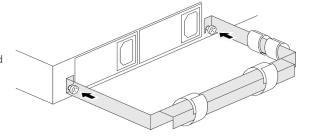
Entrust nShield® Connect Cable Retainer

You can use the cable retainer to secure the nShield Connect cables in place after mounting the unit in a 19" rack. To use the cable retainer:

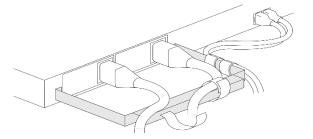
 Loosen the two crosshead screws on the rear of the nShield Connect.



Fit the cable retainer by hooking it on the loosened screws, and then tighten the screws.



- 3. Connect the power cables and network cables to the nShield Connect, as described in the nShield Connect Installation Guide.
- Unravel the hook and loop fasteners and wrap them around the cables to secure the cables to the cable retainer.



5. Ensure that the cable connectors are still firmly inserted.